Pay Your Library Fines Online

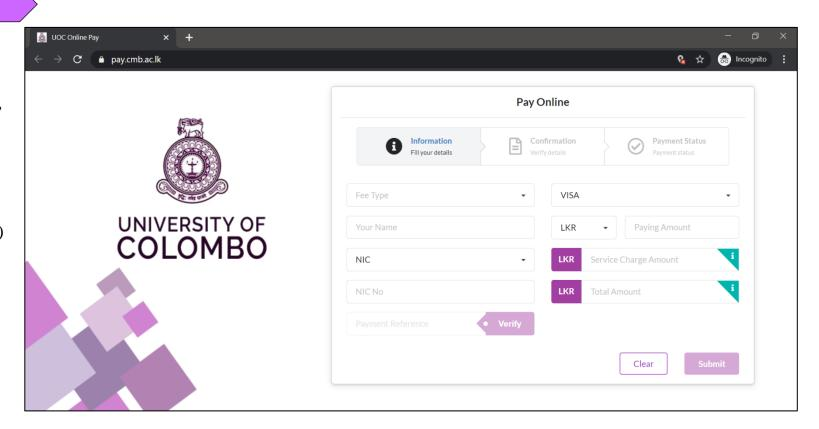
Main Library, University of Colombo has enabled the Online payment option to pay your library fines ONLINE. Simply follow these steps.

Step 01

Send us an email with your Full Name and Registration Number and know the fine amount you have to pay. The email should be sent to mainton mainton Full Name and Registration Number and know the fine amount you have to pay. The email should be sent to mainton mainton Full Name and Registration Number and know the fine amount you have to pay. The email should be sent to mainton mainton mainton Full Name and Registration Number and know the fine amount you have to pay. The email should be sent to mainton mainton mainton Full Name and Registration Number and know the fine amount you have to pay. The email should be sent to mainton mainton mainton and mainton mainton mainton

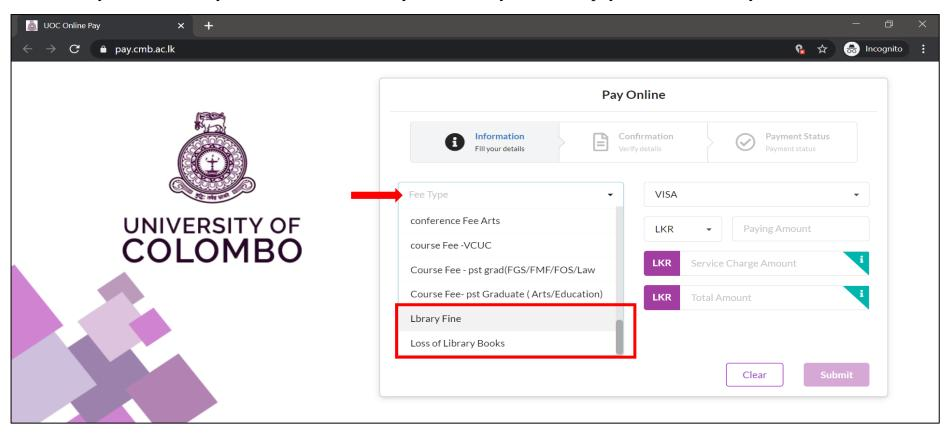
Step 02

Once you have got to know the fine amount from our Library Staff, visit "UoC Online Pay" site using the given link (https://pay.cmb.ac.lk/)



Step 03

In the "UoC Online Pay" website, under Fee Type you may select "Library Fine", if you have to pay a fine amount to the main Library UoC. You may select "Loss of Library Books", if you have to pay for the lost library materials.

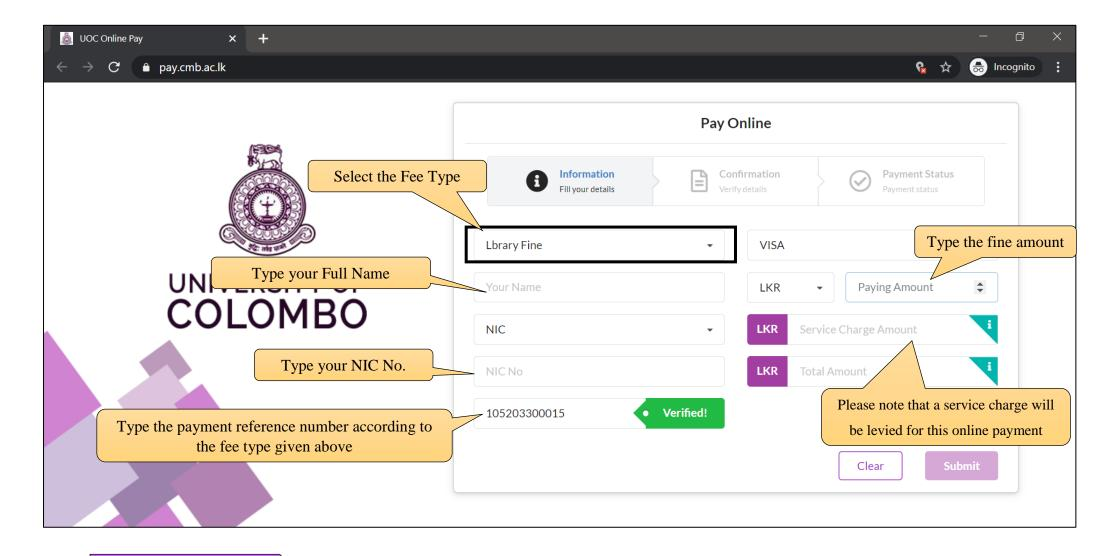


Step 04

Under Payment reference you have to give the following two codes to each fee type.

To pay for "Library Fines" use the Code 105203300015

To pay for "Loss of Library Books" use the Code 105203400014



Step 05

Once you have paid the fine amount, send us the receipt of the fine payment via email to maincounter@lib.cmb.ac.lk, with cc to sakee@lib.cmb.ac.lk / samank@lib.cmb.ac.lk. In your email mention your Full Name and Registration number.